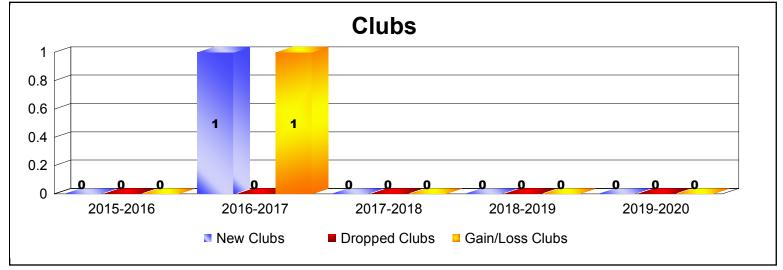
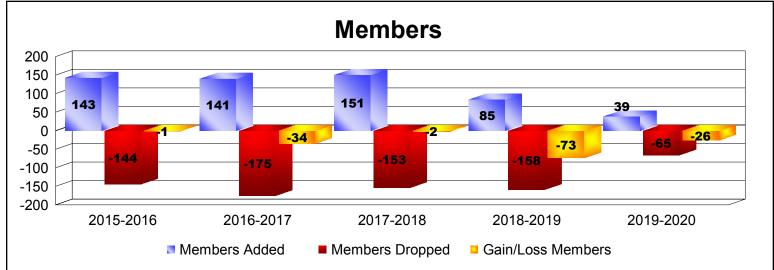
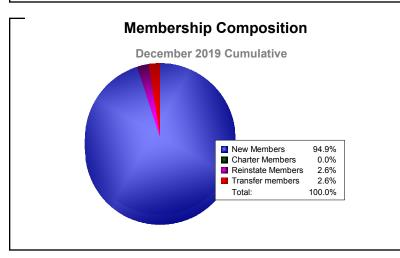
District 104 A

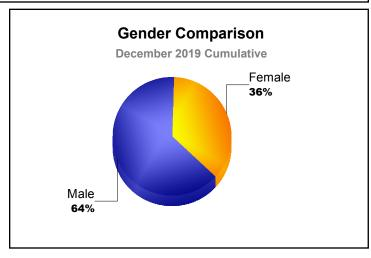
As of December 2019 Cumulative

Year	New Clubs	Dropped Clubs	Gain/ Loss Clubs	New Members	Charter Members	Reinstate Members	Transfer Members	Total Member Added	Total Members Dropped	Gain/ Loss Members
2015-2016	0	0	0	130	0	3	10	143	-144	-1
2016-2017	1	0	1	115	20	4	2	141	-175	-34
2017-2018	0	0	0	102	10	5	34	151	-153	-2
2018-2019	0	0	0	75	0	3	7	85	-158	-73
2019-2020	0	0	0	37	0	1	1	39	-65	-26
Average	0	0	0	92	6	3	11	112	-139	-27









MBR0065 Page 1 of 1 1/6/2020 4:35:01AM